## Sample Cylinders Cylinder Valves & Accessories

Spun End Cylinders, Constant Pressure Cylinders, Rupture Disc Couplers & Sample Valve Quick Connects

### The Solution for Gas Sample Storage:

Parker offers a full line of DOT\* (Department of Transportation) approved sample cylinders and cylinder accessories to provide a stable and secure storage and transportation environment for collected samples. Both spun end and constant pressure cylinders are available in a variety of sizes and valve configurations. Constructed of 316 SS, they are ideal for a wide variety of sample collection and analysis needs. Formed with double-ends of seamless tubing, the cylinders provide consistency in wall thickness and internal volume.

### **Featured Products:**

- Spun End Cylinders
- Ultra-Seal<sup>™</sup> Constant Pressure Cylinders\* (not DOT approved)
- VP<sup>™</sup> Series Cylinder Valves
- Rupture Disc Couplers
- Cylinder Cases
- Sample Valve Quick Connects
- Spare Parts





# **Spun End Cylinders**

### **Product Features:**

- 1800 PSI DOT-3E rating
- Seamless 316 stainless steel construction to NACE MR0175 / ISO 15156-3
- Heat code traceability
- Hydrostatic test certificates available

### **Ordering Information:**







Building a Part Number: <i>Example:</i> SE3-BSDT-ESDT18																
								TOP VALVE								BOTTOM VALVE
Example Part Number:	SE	3	-	В		S		D		Т					-	ESDT18
Ordering Parameters/ Options:	Base Model	Cylinder Size		Cylinder Body		Valve Material		Soft Seat Material		Stem Seal Material		Burst Disc Pressure		Options		Uses same Options/Codes as Top Valve to configure Bottom Valve
Table Reference: (see below)		А		В		С		D		E		F		G		See Sections B, C, D, E, F, G

A - Cylinder Size* (316 SS standard)								
1	150cc Spun End Cylinder							
3	300cc Spun End Cylinder							
5	500cc Spun End Cylinder							

B - Cylinde	B - Cylinder Body * Must be used in Bottom valve position only							
в	VP-554: 1/4" M x M Straight, valve only (316 only, T-handle standard)							
С	VP-555: 1/4" M x F Straight, valve only (316 only, T-handle standard)							
D*	VP-590: 1/4" M x M Straight, valve & burst port less burst disc (316 only, T-handle standard)							
E*	E* VP-591: 1/4" M x F Straight, valve & burst port less burst disc (316 only, T-handle standard)							
F*	VP-592: 1/4" M x F Angle, valve & burst port less burst disc (316 only, T-handle standard)							
н	V-554: 1/4" M x M Straight, valve only (available in 316 SS or CS), round phenolic handle standard)	PTFE						
J	J V-556: 1/4" M x F Straight, valve only (available in 316 SS or CS), round phenolic handle standard)							

### C - Valve Material

S 316 SS (standard)

### Weight and Dimensions:

SIZE	OAL	OD	NPT	WEIGHT
150cc	8.25" (209.55 mm)	1.5" (38.1 mm)	1/4"	1.0 lbs. (0.45 kg)
200cc	9.25" (234.95 mm)	2" (50.8 mm)	1/4"	1.8 lbs. (0.81 kg)
500cc	13.88" (352.55 mm)	2" (50.8 mm)	1/4"	2.5 lbs. (1.13 kg)

Note: Overall Length (OAL) and Weight are less Valves

	000
--	-----

2

D - Soft Seat Material						
D	Acetal Resin (standard)					
Р	PEEK					

E - Stem Seal Material							
т	PTFE Pressure-Core stem seal or PTFE packed stem seal (see Table B, Cylinder Body for more information)						

F - Burst Disc Pressure							
	NON Dot above 1800 PSI						
18	1800 PSI Burst Disc (Inconel standard)						
Consult factory for values above 1800 PSI							

G - Options							
HA	Extruded Aluminum Round Handle (VP Series only)						
H5	Carbon Steel Round handle (H, and J only)						
H6	Stainless Steel round Handle (H, and J only)						
L	316 SS Burst Disc (option adder "18" Burst Disc, i.e.,18L)						
Q	Sample Bottle Quick Mount Adapter (for use with Parker Heated Enclosure valid with Top Valve only - see Page 7 for more information on "Q" Option)						
W1	316 SS I.D. Tag						

## **Ultra-Seal<sup>™</sup> Constant Pressure Cylinder**

### **Product Features:**

- 316 SS shut-off valves on each end with Acetal Resin soft seats and PTFE Pressure-Core<sup>®</sup> stem seals standard with 5-year no-leak warranty
- Mag-N-Tube™ volume indicator
- Suitable for gas and liquid sampling
- Patented piston with ceramic magnets and magnetic field intensifier to monitor the volume of sampled fluid
- Optional 80% fill switch provides additional safety



### **Ordering Information:**

Building a	a F	Part Num	be	er: <i>Exan</i>	nple	e: CA3G30	)-1	18Y				
Example Part Number:		С		Α		3		G	30	-	18	Y
Ordering Parameters/ Options:		Base Model		Piston Options		Cylinder Body		Valve Options	Cylinder Capacity		Burst Disc Pressure	Options
Table Reference: (see below)				А		В		С	D		E	F

A - Piston (	A - Piston Options								
А	Liquid Piston with Jet-Flo Liquid Mixer (The Jet Flo mixer is designed to mix the contents of the cylinder as a result of the mixer traveling through the product by gravity)								
E Piston - No Mixer (for gas only)									

B - Cylinder Body									
1	Basic Cylinder								
2	Basic Cylinder with Purge Valve on Product End (PEEK Purge Valve Seat only)								
3	Basic Cylinder with Purge Valve on Both Ends (PEEK Purge Valve Seat only)								

C - Valve Options									
G	VP 306 & 307 SDT Valves and 2,000 PSI Liquid Filled Gauges (no burst disc)								
V	VP 306 & 307 SDT Valves (no burst disc or gauges)								

D - Cylinder Capacity							
30	300cc						
50	500cc						
1K	1000cc						

F - Burst Disc Pressure									
18	8 Inconel 1800 PSI Burst Disc (2 Disc)								
Consult factory for values above 1800 PSI									

G - Cylinder Options								
A1	Co <sub>2</sub> Service O-Rings							
С	Impregion Coated Cylinder							
D	mpreglon Coated Cylinder and Wetted Parts							
E	Monel® Burst Disc (2)							
F	316 SS Burst Disc (2) - Option adder to Burst Disc Pressure Option "18"							
М	Gas Mixer (add to E gas piston only)							
PT	PEEK Valve Seat (VP 306 & 307 SPT Valves)							
Y	80% Fill Switch (interfaces with ESD) - includes 5' of cable							

### Material of Construction:

Description	Material
Cylinder	316 Stainless Steel
Tie Rods and Nuts	304 Stainless Steel
End Caps	316 Stainless Steel
Purge Valve	316 Stainless Steel; PEEK Seats
Shut-Off Valves	316 Stainless Steel

### Weight and Dimensions:

SIZE	OAL	WEIGHT
300cc	16.5" (419.1 mm)	10 lbs. (4.53 kg)
500cc	21.4" (543.6 mm)	13.5 lbs. (6.12 kg)
1000cc	33.7" (855.9 mm)	18 lbs. (8.16 kg)

Note: Overall Length (OAL) includes Gauges and Valves

3

# **VP<sup>™</sup> Series Cylinder Valves**

### **Product Features:**

- Features patented Pressure-Core<sup>®</sup> stem seal technology — standard with 5-year no-leak warranty
- Meets the requirements of NACE MR0175/ISO 15156-3
- Provides 4 times the sealing area of a standard Mini Seat — 6,000 PSI @ 200° max
- CO<sub>2</sub> and H<sub>2</sub>S compatible materials standard
- Same *C<sub>v</sub>* rating (.22 max) as the conventional mini bonnet



### **Ordering Information:**

Building a	Ρ	art Numl	ber:	Examp	le: \	VP-306SD	T-	-18				
Example Part Number:		VP	-	306		S		D	т	-	18	
Ordering Parameters/ Options:		Valve Series		Model Number		Valve Material		Soft Seat Material	Stem Seal Material		Burst Disc Pressure	Options
Table Reference: (see below)				А		В		С	D		E	F

A - Model Numbers								
306	1/4" MNPT x 1/4" FNPT Straight RH (Product End) with Burst & Gauge Port (Less Disc)							
307	1/4" MNPT x 1/4" FNPT Straight LH (Charge End) with Burst & Gauge Port (Less Disc)							
552	1/4" MNPT x 1/4" FNPT Angle, Valve Only							
554	1/4" MNPT x 1/4" MNPT Straight, Valve Only							
556	1/4" MNPT x 1/4" FNPT Straight, Valve Only							
590	1/4" MNPT x 1/4" MNPT Straight, Valve & Burst Port (less disc)							
591	1/4" MNPT x 1/4" FNPT Straight, Valve & Burst Port (less disc)							
592	1/4" MNPT x 1/4" FNPT Angle, Valve & Burst Port (less disc)							

#### B - Valve Material

S 316 SS standard

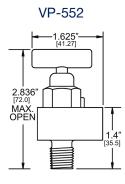
C - Soft Seat Material - 6,000 psig (413.7 bar) @ 200°F (93°C)								
D	Acetal Resin (standard)							
К	PCTFE (Polychlorotrifluoroethylene)							
Р	PEEK							

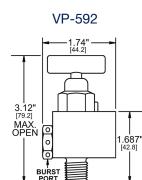
D - Stem Seal Material

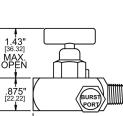
T PTFE Pressure-Core<sup>®</sup> (standard)

# E - Burst Disc Pressure Inconel 1800 PSI Burst Disc (2 Disc) Consult factory for values above 1800 PSI

F - Options	
HA	Extruded Aluminum Round Handle
L	316 SS Burst Disc (Option adder to Burst Disc Pressure code "18")





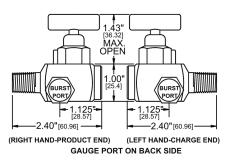


2.5

VP-591



VP-306 VP-307



4

Sample Cylinders • PGI-CYL • 0818

# **Cylinder Valves**

### **Product Features:**

- Miniature Needle Valves valves with FKM O-ring stem seals or PTFE stem packing
- .22 C<sub>V</sub> Flow Capacity
- Angled or straight body styles
- Optional Round Handle

### **Ordering Information:**



Building a	۱P	Part Num	ber:	Examp	le:`	V-554SDT	-H	16				
Example Part Number:		V	-	554		S		D	т	_	H6	
Ordering Parameters/ Options:		Valve Series		Model Number		Valve Material		Soft Seat Material	Stem Seal Material		Handle Options	Options
Table Reference: (see below)				А		В		С	D		E	F

A - Model Numbers								
552	1/4" MNPT x 1/4" FNPT Angle							
554	1/4" MNPT x 1/4" MNPT Straight							
556	1/4" MNPT x 1/4" FNPT Straight							

B - Valve Material		
S	316 SS standard	
C Carbon Steel		

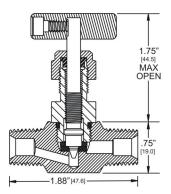
C - Soft Seat Material - 6,000 psig (413 bar) @ 200°F (93°C)		
D Acetal Resin (standard)		
K PCTFE (Polychlorotrifluoroethylene)		
P PEEK		

D - Stem Seal Material		
т	PTFE Pressure-Core <sup>®</sup> (standard)	
V	FKM O-Ring	

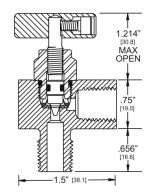
E - Handle Options		
H5 Carbon Steel Round Handle		
H6 Stainless Steel Round Handle		

F - Options		
Q	Sample Bottle Quick Mount Adapter	
W1	316 SS Tag	

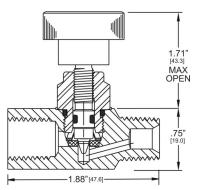
#### Packed Straight Style V-554



#### FKM Angle Style V-552



FKM Straight Style V-556



# **Rupture Disc Couplers**

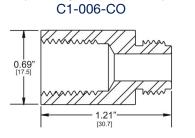
### **Product Features:**

- Rupture disc couplers available with pipe away disc caps
- The rupture disc is a forward acting rupture disc
- Designed for working pressure not exceeding 70% stamped burst pressure
- Standard material for the rupture disc is Inconel<sup>®</sup> 600
- Angular seated design allows for safe venting to the atmosphere

### Material of Construction:

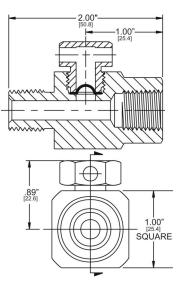
Part Number	Description
V-563S-18	316 SS 1/4" MNPT x 1/4" FNPT, Coupler and 1800# Inconel Rupture Disc
C1-006-CO	316 SS 1/4" Pipe Away Burst Disc Cap for Rupture Disc Vent Port

#### Dimensions:



Pipe Away Burst Disc Cap

#### Rupture Disc Coupler V-563





6

# **Cylinder Cases**

### **Product Features:**

- Solid foam insert
- Unbreakable, water-tight, dust-proof, chemical resistant and corrosion-proof design
- Black ultra high impact structure, ABS latches seal, O-ring seal
- Wheeled end for ease of transport

### **Product Details:**



Part Number	Capacity	Weight	Temperature Rating	Inside Dimensions	Outside Dimensions
PC-500	150cc, 300cc, 500cc (1) Cylinders	19 lbs (8.61 kg)	Minimum: -10°F (-23°C) Maximum: +210°F (+99°C)	35-3/4" x 13-13/16" x 5-1/4" (91 x 35.1 x 13.3 cm)	38-1/8" x 17-13/16" x 6-1/8" (96.8 x 45.2 x 15.5 cm)
PC-1000	1000cc (1) Cylinders	26 lbs (11.79 kg)		50-1/2" x 13-7/16" x 5-1/4" (128.3 x 34.1 x 13.3 cm)	53" x 17-7/16" x 6-1/16" (134.6 x 44.36 x 15.4 cm)

## **Sample Valve Quick Connects**

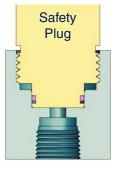
For use with Hot-Shot<sup>™</sup> Natural Gas Sampling System Heated Enclosures

### **Product Features:**

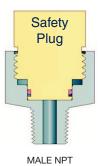
- Adapts a sample bottle having a male or female shut-off valve outlet for use with the heated enclosure system
- Available with safety plug and O-ring for guaranteed sample retention in transit
- 1/4" male or female NPT inlet x sample bottle mount adapter outlet

### **Product Details:**

Part Number	Inlet Configuration	Description	
QA-M-14-S	Male * 316 SS 1/4" (male or female) NPT inlet x "Q" adapter of		
QA-F-14-S	Female	nale includes safety plug and O-ring	
HE-037-C0	Male	*216 SS 1/4" (male or formale) NPT inlat v "O" adapter outlet	
HE-080-C0	Female	*316 SS 1/4" (male or female) NPT inlet x "Q" adapter outlet	
* Parker PGI 316 SS products meet the requirements of NACE MR0175/ISO 15156-3			



FEMALE NPT



## **Spare Parts**

Part Number Description			
	Ultra-Seal™ Constant Pressure Cylinder		
SA-CY	80% Fill Switch (includes 5' cable)		
SS-C9E-529-CL	Gauge 2-1/2" dial, 1/4" MNPT, 316 SS (0-2000 PSI)		
SS-C9E-500-CL	Liquid Filled Gauge 2-1/2" dial, 1/4" MNPT, 316 SS (0-2000 PSI) Center Back Mount		
SS-C9E-516-CL	Liquid Filled Gauge 2-1/2" dial, 1/4" MNPT, 316 SS (0-300 PSI) Center Back Mount		
SS-C9E-517-CL	Liquid Filled Gauge 2-1/2" dial, 1/4" MNPT, 316 SS (0-600 PSI) Center Back Mount		
SS-C9E-518-CL	Liquid Filled Gauge 2-1/2" dial, 1/4" MNPT, 316 SS (0-1000 PSI) Center Back Mount		
SP7-031-G0-18	1/4" MNPT Inconel 1800 PSI Rupture Disc		
SK-CYL-02	Liquid Mixer & Piston Kit — includes End Cap O-Rings, Piston & Jet-Flo		
SK-CYL-03	Standard Cylinder O-Ring Kit		
SK-CYL-04	Gas Mixture Kit		
SK-CYL-05	Gas Piston Kit		
SK-CYL-06	CO <sub>2</sub> Service O-Ring Kit		

VP <sup>™</sup> Series Cylinder Valve Spare Parts - Pressure-Core <sup>®</sup> Stem Seal		
SP3-010-R1	PCTFE Seats	
SP3-010-R2	PTFE Seats	
SP3-010-R3	Acetal Resin Seats	
SP3-010-R4 PEEK Seats		
SP7-031-G0-18 1/4" Inconel 1800 PSI Rupture Disc		
SAV-004-A0 Tee Handle (std.)		
SAV117S-T-H4	Bonnet Assembly 316 SS - Mini Pressure-Core® Stem Seal	

Miniature Valves (.136 Orifice) Spare Parts			
P5-020-R0 Mini PTFE Seat			
P5-020-R1	P5-020-R1 Mini PCTFE Seat		
P5-020-R2	Mini Acetal Resin Seat		
P5-020-R3	Mini PEEK Seat		
P7-024-C0	P7-024-C0 Wavey Washer		
P5-019-R0	P5-019-R0 Mini Packed PTFE Seal		
P7-025-C0	Mini Packed PTFE Seal Stainless Backup Washer		

	Miniature Valves Bonnet Assemblies		
SAV107S-T	Stainless Steel with Packed PTFE		
	Miniature Valves Handles (Non-VB Style)		

Miniature Valves Handles (Non-VP Style)					
SAV-001-10	Carbon Steel Round Handle				
SAV-001-A0	Stainless Steel Round Handle				
SAV-002-10	Carbon Steel Bar Handle				
SAV-002-A0	Stainless Steel Bar Handle				


NOTES:




NOTES:

### **Parker's Motion & Control Technologies**

At Parker, we're guided by a relentless drive to help our customers become more productive and achieve higher levels of profitability by engineering the best systems for their requirements. It means looking at customer applications from many angles to find new ways to create value. Whatever the motion and control technology need, Parker has the experience, breadth of product and global reach to consistently deliver. No company knows more about motion and control technology than Parker. For further information call 1-800-C-Parker.

MARKET		KEY MA	RKETS	KEY PRODUCTS				
*	AEROSPACE	Aircraft Engines Commercial Commerical Transports Military Aircraft Regional Transports	Business and General Aviation Land-Based Weapons Systems Missiles and Launch Vehicles Unmanned Aerial Vehicles	Flight Control Systems & Components Fluid Conveyance Systems Fluid Metering Delivery & Atomization Devices Fuel Systems & Components	Hydraulic Systems & Components Inert Nitrogen Generating Systems Pneumatic Systems & Components Wheels & Brakes			
	CLIMATE CONTROL	Agriculture Food, Beverage and Dairy Precision Cooling Transportation	Air Conditioning Life Sciences & Medical Processing	Co2 Controls Electronic Controllers Filter Driers Hand Shut-Off Valves Hose & Fittings	Pressure Regulating Valves Refrigerant Distributors Safety Relief Valves Solenoid Valves Thermostatic Expansion Valves			
	ELECTRO- MECHANICAL	Aerospace Life Science & Medical Packaging Machinery Plastics Machinery & Converting Semiconductor & Electronics Factory Automation	Machine Tools Paper Machinery Primary Metals Textile Wire & Cable	AC/DC Drives & Systems Electric Actuators, Gantry Robots & Slides Electrohydrostatic Actuation Systems Electromechanical Actuation Systems Human Machine Interface	Linear Motors Stepper Motors, Servo Motors Drives & Controls Structural Extrusions			
0000	FILTRATION	Food & Beverage Life Sciences Mobile Equipment Power Generation Transportation	Industrial Machinery Marine Oil & Gas Process	Analytical Gas Generators Compressed Air & Gas Filters Condition Monitoring Engine Air, Fuel & Oil Filtration & Systems	Hydraulic, Lubrication & Coolant Filters Process, Chemical, Water Microfiltration Filters Nitrogen, Hydrogen & Zero Air Generators			
	FLUID and GAS HANDLING	Aerospace Agriculture Bulk Chemical Handling Construction Machinery Food & Beverage Fuel & Gas Delivery	Industrial Machinery Mobile Oil & Gas Transportation Welding	Brass Fittings & Valves Diagnostic Equipment Fluid Conveyance Systems Industrial Hose	PTFE & PFA Hose, Tubing & Plastic Fittings Rubber & Thermoplastic Hose & Couplings Tube Fittings & Adapters Quick Disconnects			
	HYDRAULICS	Aerospace Aerial lift Agriculture Construction Machinery Forestry	Industrial Machinery Mining Oil & Gas Power Generation & Energy Truck Hydraulics	Diagnostic Equipment Hydraulic Cylinders & Accumulators Hydraulic Motors & Pumps Hydraulic Systems Hydraulic Valves & Controls	Power Take-Offs Rubber & Thermoplastic Hose & Couplings Tube Fittings & Adapters Quick Disconnects			
	PNEUMATICS	Aerospace Conveyor & Material Handling Factory Automation Life Science & Medical	Machine Tools Packaging Machinery Transportation & Automotive	Air Preparation Brass Fittings & Valves Manifolds Pneumatic Accessories Pneumatic Actuators & Grippers Pneumatic Valves & Controls	Quick Disconnects Rotary Actuators Rubber & Thermoplastic Hose & Couplings Structural Extrusions Thermoplastic Tubing & Fittings Vacuum Generators, Cups & Sensors			
	PROCESS CONTROL	Chemical & Refining Food, Beverage & Dairy Medical & Dental	Microelectronics Oil & Gas Power Generation	Analytical Sample Conditioning Products & Systems Fluoropolymer Chemical Delivery Fittings, Valves & Pumps High Purity Gas Delivery Fittings, & Valves & Regulators	Instrumentation Fittings, Valves Regulators Medium Pressure Fittings & Valves Process Control Manifolds			
	SEALING and SHIELDING	Aerospace Chemical Processing Consumer Energy, Oil & Gas Fluid Power General Industrial	Information Technology Life Sciences Military Semiconductor Transportation	Dynamic Seals Elastomeric O-Rings Emi Shielding Extruded & Precision-Cut, Fabricated Elastomeric Seals	Homogeneous & Inserted Elastomeric Shapes High Temperature Metal Seals Metal & Plastic Retained Composite Seals Thermal Management			

**-- Parker** 000 11

#### Parker Worldwide

#### North America

USA - Corporate, Cleveland, OH Tel: +1 256 896 3000

USA - IPD, Huntsville, AL Tel: +1 256 881 2040 ipdcct@parker.com

USA - IPD, (PGI), Houston, TX Tel: +1 713 466 0056 pgi sales@parker.com

USA - IPD, (Autoclave), Erie, PA Tel: +1 814 860 5700 ipdaecct@parker.com

CA - Canada, Grimsby, Ontario Tel +1 905-945-2274 ipd\_canada@parker.com

#### South America

AR - Argentina, Buenos Aires Tel: +54 3327 44 4129 falecom@parker.com

BR - Brazil, Diadema, SP Diadema, SP Tel: +55 11 4360 6700 falecom@parker.com

CL - Chile, Santiago Tel: +56 (0) 2 2303 9640 falecom@parker.com

MX - Mexico, Toluca Tel: +52 722 275 4200 contacto@parker.com

#### Asia Pacific

AU - Australia, Dandenong Tel: +61 (0)2 9842 5150 customer.service.au@parker.com

CN - China, Shanghai Tel: +86 21 2899 5000 INGtechnical.china@parker.com

HK – Hona Kona Tel: +852 2428 8008

IN - India Mumbai Tel: +91 22 6513 7081-85

ID - Indonesia, Tangerang Tel: +62 2977 7900 parker.id@parker.com

JP – Japan, Tokyo Tel: +(81) 3 6365 4020 infophj@parker.com

KR - South Korea, Seoul Tel: +82 2 559 0400 parkerkr@parker.com

MY - Malaysia, Selangor Tel: +603 784 90 800 parkermy@parker.com

SG - Singapore, Tel: +65 6887 6300 parkersg@parker.com

TH - Thailand, Bangkok Tel: +66 2 186 7000 phthailand@parker.com

TW - Taiwan, Taipei Tel: +886 2 2298 8987 enquiry.taiwan@parker.com

VN - Vietnam, Hochi Minh Citv Tel: +848 382 508 56 parker\_viet@parker.com

#### Europe, Middle East, Africa

AE – UAE, Dubai Tel: +971 4 812 7100 parker.me@parker.com

AT - Austria, Wiener Neustadt Tel: +43 (0)2622 23501-0 parker.austria@parker.com

AT - Eastern Europe, Wiener Neustadt Tel: +43 (0)2622 23501 900 parker.easteurope@parker.com

AZ - Azerbaijan, Baku Tel: +994 50 2233 458 parker.azerbaijan@parker.com

BE/LU - Belgium, Nivelles Tel: +32 (0)67 280 900 parker.belgium@parker.com

BG - Bulgaria, Sofia Tel: +359 2 980 1344 parker.bulgaria@parker.com

BY - Belarus, Minsk Tel: +48 (0)22 573 24 00 parker.belarus@parker.com

CH - Switzerland, Etoy Tel: +41 (0) 21 821 87 00 parker.switzerland@parker.com

CZ - Czech Republic, Klecany Tel: +420 284 083 111 parker.czechrepublic@parker.com

DE - Germany, Kaarst Tel: +49 (0)2131 4016 0 parker.germany@parker.com

DK - Denmark, Ballerup Tel: +45 43 56 04 00 parker.denmark@parker.com ES - Spain, Madrid Tel: +34 902 33 00 01 parker.spain@parker.com

FI - Finland Vantaa Tel: +358 (0)20 753 2500 parker.finland@parker.com

FR - France, Contamine s/Arve Tel: +33 (0)4 50 25 80 25 parker.france@parker.com

GR - Greece, Athens Tel: +30 210 933 6450 parker.greece@parker.com

HU - Hungary, Budapest Tel: +36 223 885 470 parker.hungary@parker.com

IE - Ireland, Dublin Tel: +353 (0)1 466 6370 parker.ireland@parker.com

IT - Italy, Corsico (MI) Tel: +39 02 45 19 21 parker.italy@parker.com

KZ - Kazakhstan, Almatv Tel: +7 7273 561 000 parker.easteurope@parker.com

NL - The Netherlands, Oldenzaal Tel: +31 (0)541 585 000 parker.nl@parker.com

NO - Norway, Stavanger Tel: +47 66 75 34 00 parker.norway@parker.com

PL - Poland, Warsaw Tel: +48 (0)22 573 24 00 parker.poland@parker.com PT - Portugal, Leca da Palmeira Tel: +351 22 999 7360 parker.portugal@parker.com

**BO** – Romania Bucharest Tel: +40 21 252 1382 parker.romania@parker.com

RU - Russia, Moscow Tel: +7 495 645-2156 parker.russia@parker.com

SE - Sweden, Spånga Tel: +46 (0)8 59 79 50 00 parker.sweden@parker.com

SK - Slovakia, Banská Bystrica Tel: +421 484 162 252 parker.slovakia@parker.com

SL - Slovenia, Novo Mesto Tel: +386 7 337 6650 parker.slovenia@parker.com

TR - Turkey, Istanbul Tel: +90 216 4997081 parker.turkey@parker.com

UA - Ukraine, Kiev Tel: +48 (0)22 573 24 00 parker.ukraine@parker.com

UK - United Kingdom, Warwick Tel: +44 (0)1926 317 878 parker.uk@parker.com

ZA - South Africa, Kempton Park Tel: +27 (0)11 961 0700 parker.southafrica@parker.com

FAILURE, IMPROPER SELECTION OR IMPROPER USE OF THE PRODUCTS AND/OR SYSTEMS DESCRIBED HEREIN OR RELATED ITEMS CAN CAUSE DEATH. PERSONAL INJURY AND PROPERTY DAMAGE. This document and other information from Parker Hannifin Corporation, its subsidiaries and authorized distributors provide product and/or system options for further investigation by users having technical expertise. It is important

that you analyze all aspects of your application and review the information concerning the product or system in the current product catalog. Due to the variety of operating conditions and application and review the information concerning the product or system in the user, through its own analysis and testing, is solely responsible for making the final selection of the products and systems and assuring that all performance, safety and warning requirements of the application are met. The prod-ucts described herein, including without limitation, product features, specifications, designs, availability and pricing, are subject to change by Parker Hannifin Corporation and its subsidiaries at any time without notice.

#### Offer of Sale

The items described in this document are available for sale by Parker Hannifin Corporation, its subsidiaries or its authorized distributors. Any sale contract entered by Parker will be governed by the provisions stated in Parker's standard terms and conditions of sale (copy available upon request).

© 2018 by Parker Hannifin Corporation. All rights reserved. Material in this brochure or catalogue may not be reproduced in whole or in part, in any form, without written permission from the publishe



Instrumentation Products Division 16101 Vallen Drive Houston, TX 77041 USA Phone:(713) 466-0056 • Fax: (713) 744-9892 pgi\_sales@parker.com | www.parker.com • www.pgiint.com

Parker provides the information herein in good faith but makes no representation as to its comprehensiveness or accuracy. The information contained herein is intended only as a guide to its products and services. Individuals using information must exercise independent judgment in evaluating product selection and determining product appropriateness for their particular purpose and system requirements. PARKER MAKES NO REPRESENTATIONS OR WARRANTIES, EITHER EXPRESS OR IMPLIED, INCLUDING WITHOUT LIMITATION ANY WARRANTIES OF MERCHANTABILITY OR FITNESS FOR A PARTICULAR PURPOSE WITH RESPECT TO THE INFORMA-TION SET FORTH HEREIN OR THE PRODUCT(S) TO WHICH THE INFORMATION REFERS. ACCORDINGLY, PARKER WILL NOT BE RESPONSIBLE FOR DAMAGES (OF ANY KIND OR NATURE, INCLUDING INCIDENTAL, INDIRECT, OR CONSEQUENTIAL DAMAGES) RESULTING FROM THE USE OF OR RELIANCE UPON THIS INFORMATION. Patents and Patents Pending in the U.S. and foreign countries. Parker reserves the right to change product designs and specifications without notice

PEEK is a registered TM of Whitford Wordwide Company and Whitford B.V. KEL-F is a registered TM of M.W. Kellogg Company. GRAFOIL is a registered TM of High Temperature Materials Inc. and Graftech INC. Corporation. AFLAS is a registered TM of Asahi Glass Co. Ltd. Corporation Japan. MONEL and INCONEL are registered TMs of Huntington Alloys Corporation. HASTELLOY is a registered TM of Haynes International, Inc.







Parker Hannifin Corporation